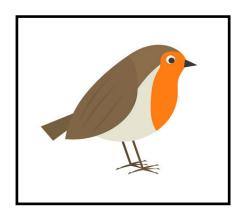


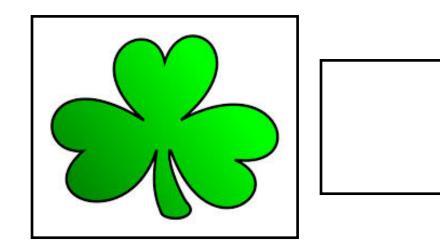
SCAVENGER HUNT




2 types of bird




Something rough to touch





Clover






3 different green things







An insect







A metal sculpture


Tick the boxes when you see or find something






2 different flowers







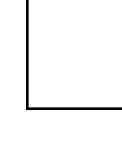




An animal







A spider's web





A duck

Something taller than you





SCAVENGER HUNT

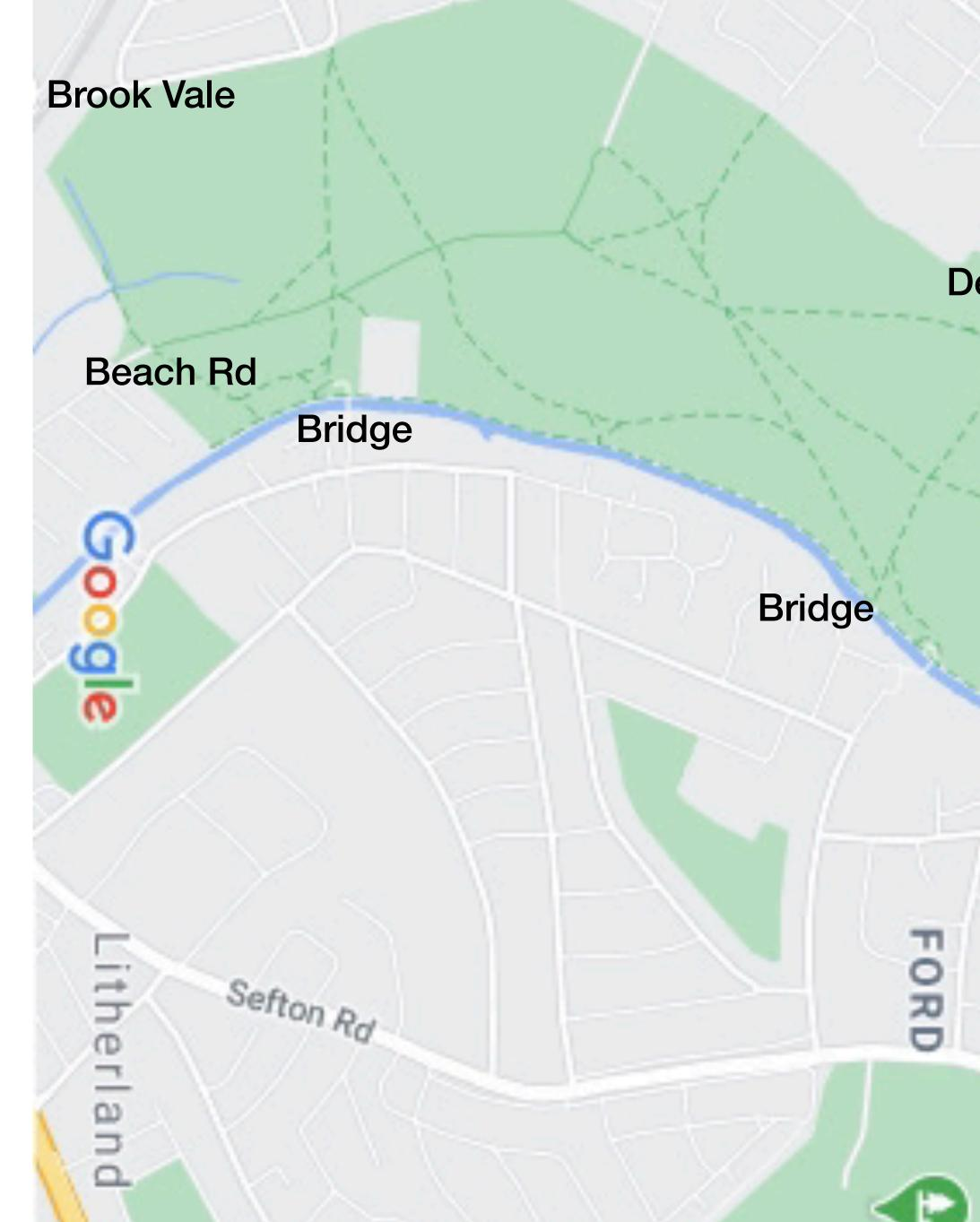
HINTS AND TIPS

- 1. Have fun!
- 2. The metal sculptures are in the woodland area by the wetland ponds on the central path through the park.

You should be able to see a mushroom, a newt, a dragon fly and otter by the ponds (watch out for the mud!). There is a butterfly and an iris on the path leading up to the canal.

- 4. Why not take some photographs of what you see and if your parents allow load them on to the Rimrose Valley Friends Facebook group.
- 5. You can make a note of what you have seen on the back of the sheet.

3. You can see lots of birds in the Brook Vale Nature Reserve that runs between the Beach Road entrance and the Brook Vale entrance (by the railway bridge).



Derwent Rd

Gorsey Ln

Sculpture Woods

- Rimrose Valley Country Park

Cookson's Bridge

